

ESnet Networking Initiatives

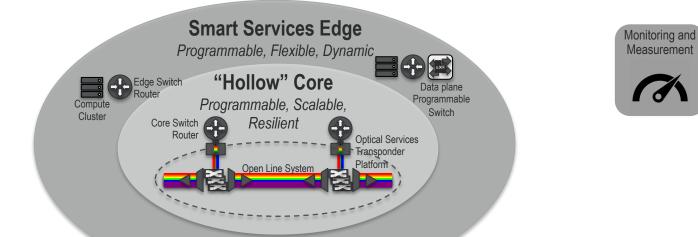
John MacAuley ESnet Planning & Architecture Team ESnet Software Engineering Group Lawrence Berkeley National Laboratory

AmRP Working Group Meeting UC San Diego, CA Sept 17, 2019





ESnet6 ("Hollow-Core") Architecture Overview



"Hollow" Core

- Programmable Software driven APIs to allocate core bandwidth as needed, and monitor status and performance.
- Scalable Increased capacity scale and flexibility by leveraging latest technology (e.g. FlexGrid spectral partitioning, tunable wave modulation).
- Resilient Protection and restoration functions using next generation Traffic Engineering (TE) protocols (e.g. Segment Routing (SR)).

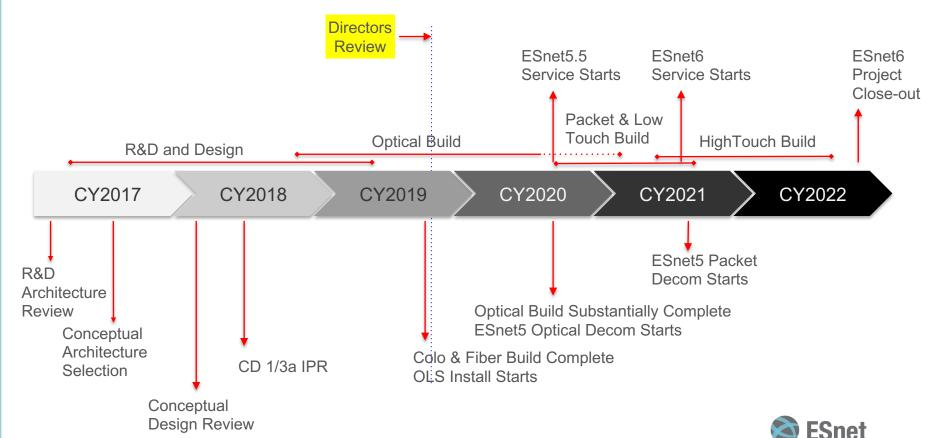
Smart Services Edge

- Programmable Software driven APIs to manage edge router/switch and retrieve telemetry information.
- Flexible Data plane programmable switches (e.g. FPGA, NPU) in conjunction with compute resources to prototype new services (driven by Software Defined Networks (SDN))
- Dynamic Dynamic instantiation of services using SDN paradigms (e.g. Network Function Virtualization (NFV, Virtual Network Functions (VNF), service chaining).

Orchestration

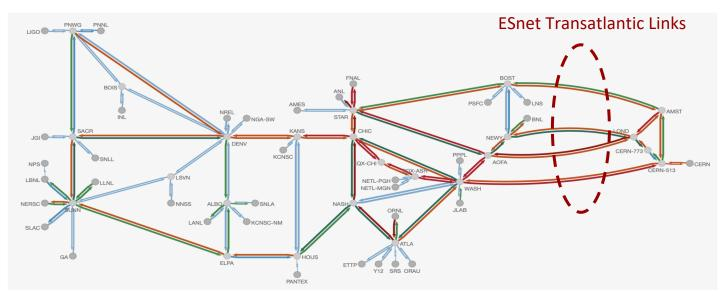
and Automation

ESnet6 Project Implementation Timeline



3

ESnet has 4+1 Transatlantic links



ESnet operates the following Transatlantic links as of August 2019:

1.	100 Gbit/s	Boston	Amsterdam
2.	100 Gbit/s	New York (newy)	London
3.	100 Gbit/s	New York (aofa)	London
4.	100 Gbit/s	Washington	CERN
5.	50 Gbit/s	New York (aofa)	London (NEAAR) - shared link

Since the second second

LHCOPN vs LHCONE

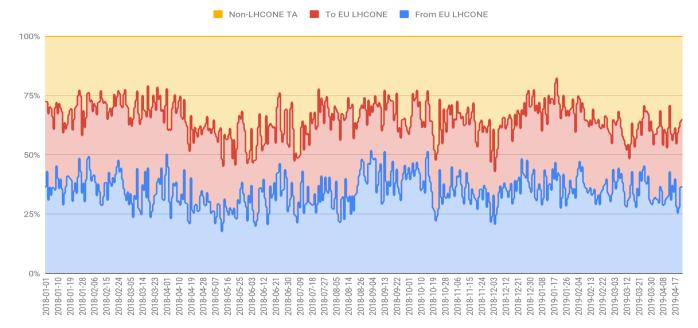
- LHCOPN dedicated ESnet circuits to carry CERN T0 to T1 traffic:
 - FNAL circuit average utilization 15 Gbit/s, peaks of 75 Gbit/s
 - BNL circuit average utilization 5 Gbit/s, peaks of 40 Gbit/s
 - Traffic utilization is symmetrical (both directions are used)
- LHCONE LHC Open Network Environment (Tier 1/2/3 network)
 - Serves an expanding global community
 - Originally designed to distribute traffic in a hierarchical fashion
 - ESnet serves US ATLAS and CMS HEP sites (both universities and labs)
- Both LHCOPN and LHCONE share the same transatlantic links

LHCOPN statistics: https://netstat.cern.ch



Transatlantic links - who is using them?

ESnet TA Traffic Distribution LHCONE vs Other Traffic



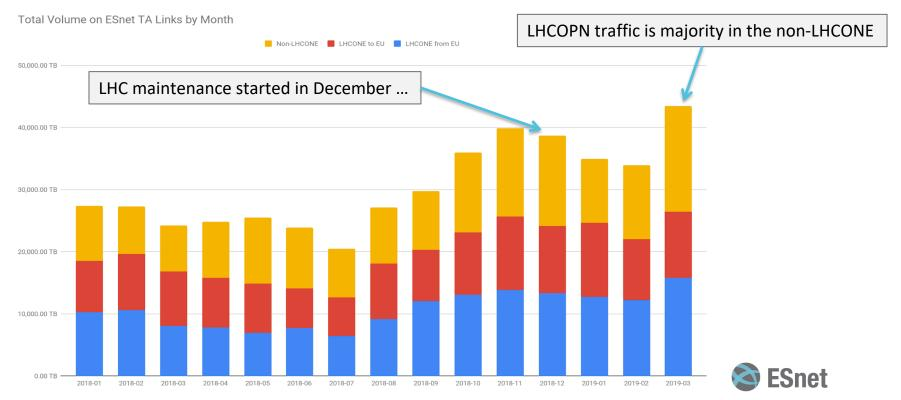
Observation: most of our TA traffic is **LHCONE** - 60% on average.

LHCOPN is ~25% of all TA traffic (part of "Non-LHCONE" on the plot).

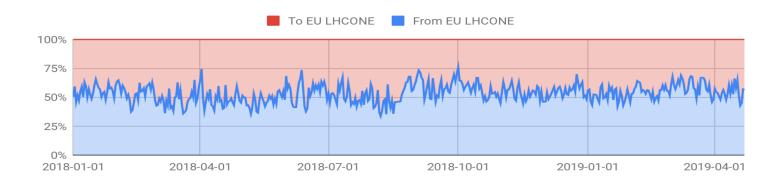
LHCONE + LHCOPN = 85% of ESnet's TA utilization.



Transatlantic Volume - by Month



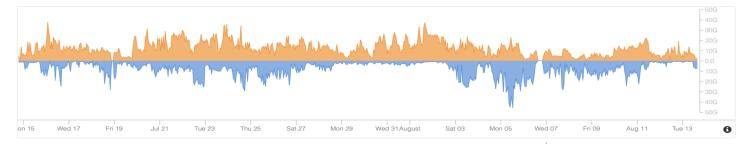
Transatlantic - Direction Analysis



FNAL Primary LHCOPN



LHCONE

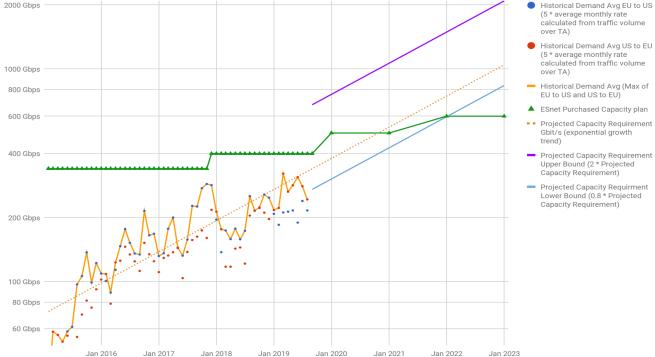


Observation: EU->US is only slightly higher than US->EU. Traffic direction is generally balanced on both LHCONE and LHCOPN.



Transatlantic Forecasting

European Demand and Capacity Forecasts (updated Sept 2019)





Transatlantic Forecasting - Observations

- ESnet's TA usage continues to grow LHCONE traffic is the main contributor on TA. Approximating exponential growth on TA:
 - up to ~50% increase yearly based on 2018-2019
 - up to ~40% increase yearly based on last 3 years
- Traffic growth changes continuously
 - we have seen a general slowdown at ESnet in traffic growth during the last 5 years however LHC traffic did not follow it
 - Run 4 of LHC will increase data rates from 2020, with HL-LHC (5-10 times more resources according to CERN)
 - Expansion of the LHCONE network and new HEP experiments utilizing LHCONE will also increase traffic





Thank you!

ESnet6 slides provided by Chin Guok.

Transatlantic forecasting slides provided by Richard Cziva.



